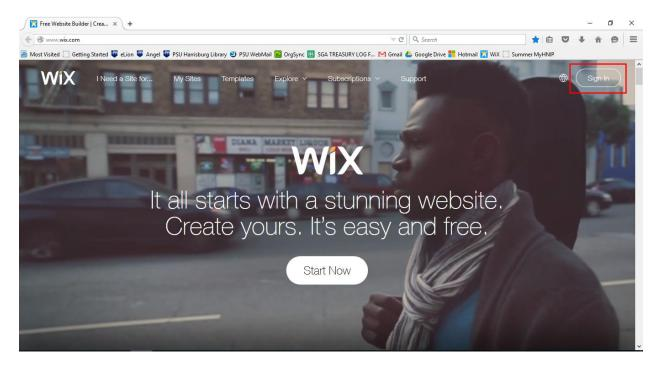
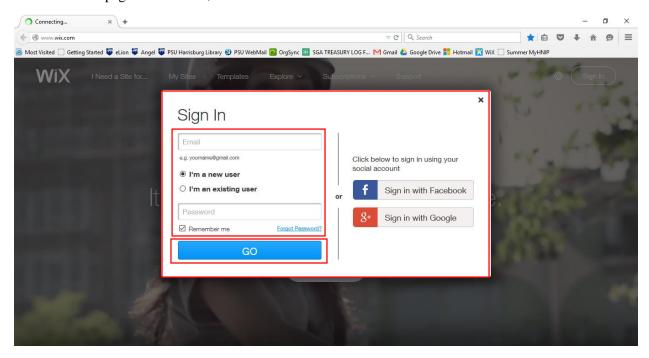
## Penn State Harrisburg Training and Development Department Opening an account on Wix.com

## **OPENING AN ACCOUNT ON WIX.COM**

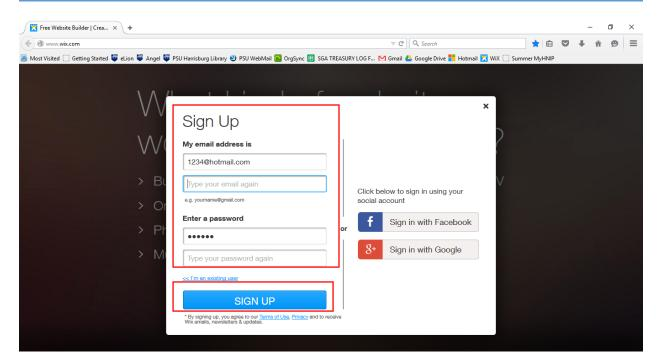


- 1. Open your desired web browser and go to Wix.com.
- 2. On the main page of WIx.com, click on the "SIGN IN" button.

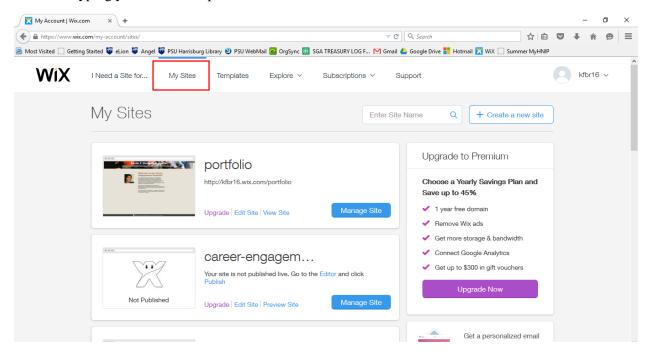


- 3. After clicking on "sign in" a box will appear.
- 4. Type your email and a password. Make sure you have selected "I'M A NEW USER". Students must use a NON-PSU email with a "professional like" surname. Advisers can use their PSU email.
- 5. Click on "GO".

## **OPENING AN ACCOUNT ON WIX.COM**



- 6. Another box will appear to verify and retype your email and password.
- 7. After retyping your email and password, click on "SIGN UP".



8. After logging in you will be taken to your main menu. If you don't have any sites or templates stored the page will be empty.